# DATABASE

## **Open Access**

# The VGNC: expanding standardized vertebrate gene nomenclature



Tamsin E. M. Jones<sup>1\*</sup>, Bethan Yates<sup>1,2</sup>, Bryony Braschi<sup>1</sup>, Kristian Gray<sup>1,3</sup>, Susan Tweedie<sup>1</sup>, Ruth L. Seal<sup>1,3</sup> and Elspeth A. Bruford<sup>1,3</sup>

\*Correspondence: tjones@ebi.ac.uk; vgnc@genenames.org

<sup>1</sup> HUGO Gene Nomenclature Committee, European **Bioinformatics Institute** (EMBL-EBI), Wellcome Genome Campus, Hinxton CB10 1SD, Cambridgeshire, UK <sup>2</sup> Current address: Tree of Life, Wellcome Sanger Institute, Wellcome Genome Campus, Hinxton CB10 1SA, Cambridgeshire, UK <sup>3</sup> Department of Haematology, University of Cambridge School of Clinical Medicine, Cambridge CB2 0AW, Cambridgeshire, UK

## Abstract

The Vertebrate Gene Nomenclature Committee (VGNC) was established in 2016 as a sister project to the HUGO Gene Nomenclature Committee, to approve gene nomenclature in vertebrate species without an existing dedicated nomenclature committee. The VGNC aims to harmonize gene nomenclature across selected vertebrate species in line with human gene nomenclature, with orthologs assigned the same nomenclature where possible. This article presents an overview of the VGNC project and discussion of key findings resulting from this work to date. VGNC-approved nomenclature is accessible at https://vertebrate.genenames.org and is additionally displayed by the NCBI, Ensembl, and UniProt databases.

**Keywords:** Gene nomenclature, Vertebrates, Orthology, Homology, Gene families, Comparative genomics, Gene symbols

## Background

The HUGO Gene Nomenclature Committee (HGNC) [1] is the only organization worldwide that assigns standardized gene nomenclature to human genes, and has been doing so for over 40 years. HGNC has always coordinated closely with the other groups that are actively assigning standardized nomenclature to vertebrate model organisms, namely mouse [2], rat [3], chicken [4], *Xenopus* [5], and zebrafish [6]. In all of these species the genes are named relative to their HGNC-named human orthologs and paralogs, and in the vast majority of cases, exactly the same gene symbols and names are adopted for orthologous genes. The main exceptions to this are genes within complex gene families where there have been multiple gene duplication and loss events throughout evolution, such as the olfactory receptors and the zinc fingers, where homology relationships can be difficult to establish without in-depth analysis. Note there are differences in capitalization to conform to each species' conventions: mouse and rat gene symbols begin with an uppercase letter followed by lowercase letters, *Xenopus* and zebrafish symbols use



© The Author(s) 2023. **Open Access** This article is licensed under a Creative Commons Attribution 4.0 International License, which permits use, sharing, adaptation, distribution and reproduction in any medium or format, as long as you give appropriate credit to the original author(s) and the source, provide a link to the Creative Commons licence, and indicate if changes were made. The images or other third party material in this article are included in the article's Creative Commons licence, unless indicated otherwise in a credit line to the material. If material is not included in the article's Creative Commons licence and your intended use is not permitted by statutory regulation or exceeds the permitted use, you will need to obtain permission directly from the copyright holder. To view a copy of this licence, visit http:// creativecommons.org/licenses/by/4.0/. The Creative Commons Public Domain Dedication waiver (http://creativecommons.org/public cdomain/zero/1.0/) applies to the data made available in this article, unless otherwise stated in a credit line to the data.

lowercase letters only, and symbols in chicken, human, and other mammals contain all uppercase letters.

In 2004, to facilitate a project to improve the links between orthologous human and mouse genes, HGNC created the HGNC Comparison of Orthology Predictions (HCOP) tool [7]. The HCOP tool aggregates predicted orthologs to human genes from a number of expert orthology resources that use differing methodologies. The consensus output from HCOP enabled HGNC curators to link orthologous human and mouse genes and ensure they had the same gene symbols where possible. This tool was subsequently expanded to include further orthology resources and now includes a total of 20 species [8].

With the rapid release of a large number of genomes from well-studied vertebrates in the 2000s, it became clear there was a need for assigning standardized nomenclature in key species that were not being served by a dedicated nomenclature authority. In the absence of approved symbols, NCBI Gene and Ensembl routinely project gene nomenclature to predicted homologs but these are automated assignments that may not be based on approved or unique nomenclature, and may not be consistent between or even within resources. In October 2009, the HGNC organized the "Gene Nomenclature Across Species" meeting in Cambridge, UK, with invited participants from the fields of genome assembly and annotation, phylogenetics, and gene naming [9]. A key conclusion from this meeting was that a core set of consensus 1:1 orthologs between given species (especially human and another organism) should be derived through comparing data. This gene set could then be automatically named in line with the orthologs in an already named species. It was appreciated that this approach would not work for complex gene families, and so these would need to be named following expert manual curation.

The HGNC was clearly well placed to work on assigning names in selected species, with the HCOP tool and established links with both collaborating nomenclature groups in other species and with experts for specific complex gene groups. Following successful funding applications, this work commenced under the project name the "Vertebrate Gene Nomenclature Committee". A pilot project was conducted with chimpanzee (Pan troglodytes) gene naming in the first instance, with every chimpanzee gene symbol and name undergoing manual review before approval in the VGNC database [10]. Over 16,000 chimpanzee gene symbols have been approved to date. Six additional vertebrate species have since been added to the VGNC database: cattle (Bos taurus, added in 2017), horse (Equus caballus, added in 2017), dog (Canis lupus familiaris, added in 2017), cat (Felis catus, added in 2019), macaque (Macaca mulatta, added in 2019), and pig (Sus scrofa, added in 2020). The genes in these species are named via a combined approach of automated and manual approval via a curation tool. To date, we have approved nomenclature for over 100,000 genes in these 7 species (see Table 1), as well as symbols for the complex cytochrome P450 gene family in a further 24 species (Additional file 1: Table S1).

Gene nomenclature is only approved for genes that have gene models annotated in NCBI and/or Ensembl. An approved VGNC entry includes (but is not limited to) the approved gene name, approved gene symbol, a unique VGNC identifier in the format VGNC:##### where ##### is a number, the accession numbers for NCBI and/or Ensembl gene models, and links to orthologs in human and other species. Approved

Species	# Approved protein coding genes	# Approved pseudogenes	# Approved non-coding RNAs
Pan troglodytes	16,839	26	1
Bos taurus	16,541	516	-
Equus caballus	15,765	555	-
Canis lupus familiaris	15,637	110	-
Felis catus	14,302	11	-
Sus scrofa	14,492	11	-
Macaca mulatta	15,129	20	-

Table 1	Number of genes	approved in the seven	core VGNC species as o	of February 2023
---------	-----------------	-----------------------	------------------------	------------------

gene nomenclature is made publicly available on our website https://vertebrate.genen ames.org [11], where users can choose to search and browse genes and gene groups in the form of "symbol reports" and "gene group reports" respectively, or alternatively download dataset files in their choice of file format. VGNC-approved nomenclature is also disseminated by the NCBI, Ensembl, and UniProt databases.

## **Construction and content**

The process of nomenclature assignment is based on the identification of orthologs of human genes in the vertebrate species of interest followed by either automated nomenclature transfer or manual review by a curator. Orthology identification is performed using a subset of data from our HGNC Comparison of Orthology Predictions (HCOP) tool [8]. The choice to start naming genes in a vertebrate species is informed by the quality of the genome assembly and annotation, its value as a model organism, and the level of interest from the community who work on the species. When a new species is added to the VGNC, a high confidence set of 1:1 orthologs with human is generated by comparing the results of four key orthology prediction resources in our HCOP tool: Ensembl Compara [12], NCBI Gene [13], Panther [14], and OMA [15]. If all four resources agree on a 1:1 orthology relationship, the vertebrate ortholog is automatically assigned the human gene nomenclature, with some exceptions as outlined below. If three out of the four resources agree on a 1:1 ortholog, the vertebrate gene is marked for review by a curator before approval.

"Approving" a gene's nomenclature in VGNC refers to a process whereby a gene is assigned an official gene symbol and name, allocated a unique VGNC ID, and made public on the VGNC website. Approving nomenclature for a gene also creates a link between the VGNC ID and the relevant NCBI and/or Ensembl gene models representing that gene, and results in the VGNC nomenclature being used for those gene models in their respective source databases.

We currently approve nomenclature in seven "core" VGNC species, that is, species for which we aim to assign nomenclature to the full protein-coding gene set [16]. We also approve a subset of genes from specific complex gene families outside our seven core species when expertly curated data for these gene families are made available to us: at present this is limited to the cytochrome P450 genes; however, we welcome gene family experts to contact us if they have curated gene family datasets across

vertebrates that could be included in our database and therefore disseminated to other public databases.

VGNC data is stored in two separate databases, a production database that contains both approved VGNC genes and provisional VGNC genes (entries that require further evidence or curator input before they can be approved) and a release database that contains only those VGNC genes that have been approved and are publicly available on our website. An overview of the database schema is shown in Fig. 1A. An automated analysis pipeline is run daily to update the data in these two databases and to ensure that they are synchronized both with each other and with any updates made to the nomenclature of orthologous human genes. The update pipeline is summarized in Fig. 1B. Firstly, if any new genome assemblies are available for the core VGNC species from Ensembl or NCBI, the assembly information is added to an "assembly" database table. Chromosome and scaffold information is also imported into an internal curation tool (described below). Next, NCBI Gene data are updated to include any new, removed, or modified gene entries for VGNC species, including location data. The same updates are made to Ensembl gene data if a new Ensembl release is available. Orthology data are imported via our HCOP tool and changes to existing data are updated. Changes to approved human gene nomenclature from HGNC are imported and used to automatically update

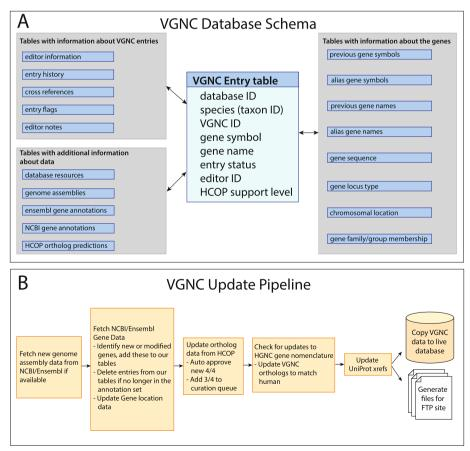


Fig. 1 A Simplified overview of the VGNC database schema. B Overview of the VGNC update pipeline

orthologous VGNC gene entries in the VGNC database. Cross reference data such as UniProt IDs are updated and added to the relevant VGNC entries. Finally, the approved VGNC data are released to the public database and download files are updated on our FTP and Globus GridFTP servers.

Not all human gene nomenclature is suitable for transfer to other species. We have already manually reviewed and updated many human gene names to make them species neutral but work on this is ongoing. Examples include genes that contain references to human disease or cancer: therefore, the VGNC pipeline implements a check for gene names containing terms like "syndrome" or "cancer" and prevents these from being automatically approved in VGNC. Instead, these genes are added to the manual curation queue even where all four orthology resources agree on an orthology relationship. We also prevent automatic approval of gene names referring to chromosomal location, e.g., "X-linked," "Y-linked," "region," or "neighbor," since these may not apply in non-human species. If human gene nomenclature is updated in HGNC, the changes are usually automatically applied to any approved VGNC orthologs, unless a curator has manually marked the gene nomenclature to not be automatically updated. Examples of where this applies are where orthology is not 1:1 or where the human gene name contains a suffix of "(gene/pseudogene)" denoting it as a segregating pseudogene and this suffix should not automatically be transferred to non-human orthologs.

The process of manual curation is typically carried out using an internal curation tool that allows curators to compare the synteny and gene annotation models for a VGNC entry and its putative human ortholog as a starting point. Manual curation may also include conducting literature searches, consulting with experts, and phylogenetic analysis. If the gene annotations associated with a VGNC entry are syntenic with the human ortholog, the NCBI and/or Ensembl gene models appear to be accurate representations of the gene based on comparisons to orthologs, and the human gene nomenclature is suitable to transfer to other species, then a curator will manually approve the VGNC gene. If there are disruptions in synteny, further analysis is conducted to check if there may be deviations from a 1:1 orthology relationship. If there are issues with the NCBI and/or Ensembl gene models, such as locus type differences, merging of neighboring genes into a single gene model, or major discrepancies between the two models, it is sometimes possible to get errors corrected by contacting the relevant database; however, the VGNC entry will not be approved until there is at least one suitable gene model to approve as a cross reference. If there are issues with the human gene nomenclature, curators may consider modifying this nomenclature to make it transferable across species, or making a change to the VGNC gene nomenclature such that it differs from the human ortholog. For example, references to blood groups in human gene names are removed when transferring to non-human species. In the case of complex orthology relationships, curators may perform phylogenetic analysis across several species and/or consult with experts before making nomenclature decisions for a given gene/gene family.

The VGNC collaborates with specialist researchers for certain complex gene families, particularly where orthology and paralogy relationships between species require careful study to discern. Two major examples are the olfactory receptors [17] and the cytochrome P450s. Both of these gene families have undergone extensive manual curation in collaboration with expert advisors, and this work is ongoing. Briefly, expert advisors conducted comprehensive searches in each species for members of the relevant gene family and subsequently provided the VGNC with the genomic locations of all gene family members (including pseudogenes), and their suggested gene symbols for each gene. Each of these genes is manually confirmed by a VGNC curator, which can involve reviewing synteny comparisons, phylogenetic analysis, and identification of existing gene models in the NCBI and Ensembl genome annotation sets, or requesting the annotation of new gene models if none currently exist.

The VGNC coordinates with other gene nomenclature committees to approve consistent gene nomenclature across species where appropriate. This includes the Mouse Genome Nomenclature Committee (MGNC), the Rat Gene Nomenclature Committee (RGNC), the Chicken Gene Nomenclature Committee (CGNC), Xenbase, and the Zebrafish Nomenclature Committee (ZNC). Coordination across species is particularly crucial when naming genes in gene families where there is copy number variation and therefore 1:1 orthology relationships do not always exist. Most protein coding genes have unified nomenclature across vertebrates, and efforts are ongoing to standardize genes that have historically been named differently in different model systems. To illustrate the scale of consistency, we compared gene nomenclature for HGNC's curated orthologs between human and mouse. As of February 2023, there were 17,753 human genes with at least one curated mouse ortholog (Additional file 2: Table S2); 92.2% (16,364) had identical gene symbols in both species (excepting the capitalization differences between human and mouse). 512 (2.9%) only differ because they are not 1:1 orthologs or because one of the orthologs has been pseudogenized, but still share a root symbol indicating their evolutionary relationship. A small proportion (877, 4.9%) of symbols differ between the two species, including gene groups with historically different nomenclature, e.g., zinc finger genes (ZNF/Zfp), and work is ongoing to review and standardize these across species. An example where such a review has already unified previously disparate nomenclature systems is the olfactory receptors (ORs), the largest gene family in vertebrates. This harmonization project was conducted by the VGNC in collaboration with expert researchers [17]. Another examples of gene families whose nomenclature has been coordinated across all of the nomenclature committees are the oxytocin and arginine vasopressin ligand and receptor gene families [18].

## **Utility and discussion**

## **Overview of VGNC data**

As of February 2023, there are 111,210 approved genes in VGNC. These are mostly protein coding genes (109,923) but we have approved a small number of pseudogenes (1286) and 1 non-coding RNA. The non-coding RNA gene was originally approved as a protein coding gene but its locus type has since been updated to non-coding RNA. 109,955 genes have been approved in the seven core VGNC species. A summary of the number of genes approved per core species is shown in Table 1. A further breakdown of the numbers of automatically vs. manually approved protein coding genes in the core VGNC species is shown in Fig. 2. VGNC also currently approves cytochrome P450 genes in a number of additional vertebrate species; the total number of genes approved in the 24 non-core species is 1254 (see Additional file 1: Table S1 for a breakdown per species).

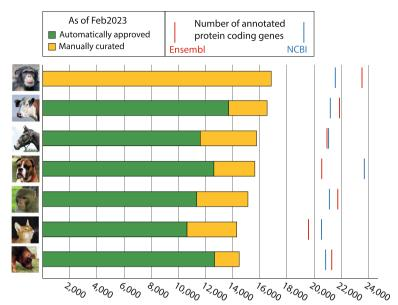


Fig. 2 Numbers of automatically (green) and manually (yellow) approved protein coding genes in core VGNC species. As of February 2023. Estimated total number of protein coding genes in the genome as annotated by Ensembl (red) and NCBI (blue) are indicated with lines. Based on genome assemblies: Chimpanzee— Pan\_tro\_3.0 (GCA\_000001515.5, NCBI) Clint\_PTRv2 (GCA\_002880755.3, Ensembl); Cow—ARS-UCD1.2 (GCA\_002263795.2); Horse—EquCab3.0 (GCA\_002863925.1); Dog—ROS\_Cfam\_1.0/Dog10K\_Boxer\_Tasha (GCA\_014441545.1); Macaque—Mmul\_10 (GCA\_003339765.3); Cat—Felis\_catus\_9.0 (GCA\_000181335.4); Pig—Sscrofa11.1 (GCA\_000003025.6)

Approved genes are made public and searchable on our website https://vertebrate.genen ames.org, which is updated on a daily basis. The full list of approved VGNC genes can be browsed and filtered by species and/or coding status (Fig. 3). Information about each individual gene is displayed on "Symbol Report" pages, which include basic information about the gene, links to the corresponding NCBI and Ensembl gene annotations as well as links to specialist gene databases for that species if present, links to protein resources for the gene product, and links to named orthologs of the gene (Fig. 3).

## Coverage of human genes with approved orthologs in VGNC

We assessed the proportion of protein coding genes that have been named by the VGNC project, to identify what curation steps are required to name the remainder. As of January 2022, there were 19,220 HGNC-approved protein-coding genes for human—17,883 (93%) had at least 1 named VGNC ortholog (Fig. 4). Of the 1367 without any ortholog approved in VGNC (Fig. 4, Additional file 3: Table S3), the majority fell into the following categories: genes in large families or with copy number variation that required more detailed manual analysis before nomenclature assignment in vertebrate species (Fig. 4, yellow/dotted segments); genes for which the human nomenclature was unsuitable for transferral to other

<sup>(</sup>See figure on next page.)

**Fig. 3** Screenshots showing the VGNC homepage, search result page, and example gene symbol report. An example workflow is highlighted in red: Clicking on "Gene symbol reports" in the "Gene data" menu will run a search for all approved VGNC gene entries, shown in the second screenshot. Search results can be further filtered using the options on the left of the search results, and clicking on an individual result will take the user to the symbol report for that gene, shown in the third screenshot

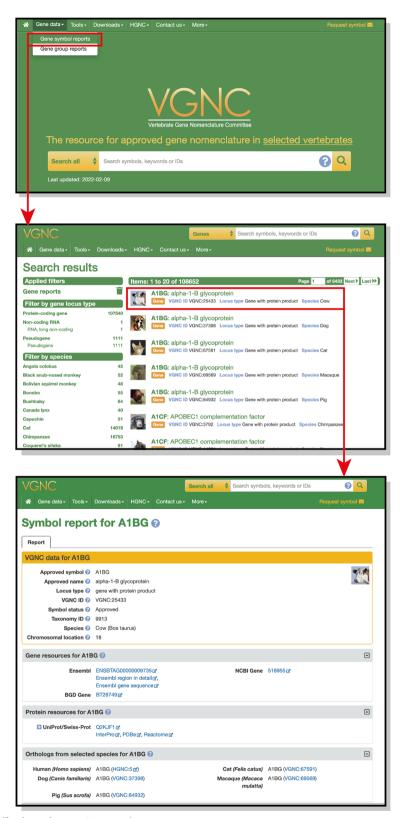
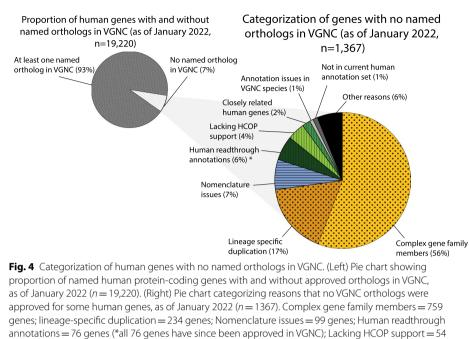


Fig. 3 (See legend on previous page.)



genes; Closely related human genes = 34 genes; Annotation issues in VGNC species = 19 genes; Not in current human annotation set = 14 genes, Other = 78 genes. See article text for further explanation of each category and Additional file 3: Table S3 for full list of genes, which also indicates genes that have subsequently been approved in VGNC via manual curation

species (Fig. 4, blue/horizontal striped segments); and genes that likely have simple 1:1 orthology relationships across species but did not pass our automated orthology prediction threshold (3 out of 4 orthology assertions in Panther, NCBI Gene, Ensembl Compara, and OMA) (Fig. 4, green/vertical striped segments).

In many cases, the absence of a VGNC ortholog of a human gene is due to gene number variation causing uncertain orthology relationships, which is common in gene families that have frequent gene gains and losses throughout vertebrates. Large gene families often require manual curation including phylogenetic analysis of many genes across multiple species in order to assign nomenclature that accurately reflects evolutionary relationships. We found that 759 human protein coding genes did not yet have orthologs approved in VGNC due to their membership in a complex gene family (Fig. 4, "Complex gene family members"). Examples include genes encoding zinc finger containing proteins, keratins, and interferons. Other examples that require manual input from a curator include genes that have undergone lineage specific duplication in humans or primates. We found that 234 human protein coding genes had not yet had a VGNC ortholog approved due to lineage specific duplications (Fig. 4, "Lineage specific duplication"). In all of these cases, manual curation is required to decide what nomenclature is appropriate to reflect the evolutionary relationships.

The VGNC pilot project in which chimpanzee genes were manually approved provided an opportunity to review human gene nomenclature for suitability of use outside of humans. While it is preferable to use the same nomenclature for orthologous genes in different species to enable their quick identification, there are some human genes with nomenclature unsuitable for transfer to other species. This was recognized at the "Gene Nomenclature Across Species" meeting [9] where a key recommendation was that "humanizing" nomenclature in other species should be avoided. Genes with human-centric nomenclature have been reviewed and the gene names updated while the gene symbol has been retained, where possible, often with the agreement of the communities working on them. Examples include human disease-specific gene names such as "malignant fibrous histiocytoma amplified sequence 1" (*MFHAS1*, HGNC:16,982), which was renamed to "multifunctional ROCO family signaling regulator 1" (while retaining the same gene symbol) to make it suitable for use across species, and names that included reference to other species, such as "dispatched homolog 1 (Drosophila)" (*DISP1*, HGNC:19,711) which was renamed to "dispatched RND transporter family member 1". There are still 99 genes with names referencing human disease that have not yet been renamed, and the orthologs of these genes have therefore not yet been approved in VGNC species (Fig. 4, "Nomenclature issues").

We found that 54 human protein coding genes appear to have 1:1 orthology across VGNC species but did not pass our orthology prediction threshold for inclusion in the VGNC database, for reasons we could not identify (Fig. 4, "Lacking HCOP support"). These orthology relationships will require further investigation to confirm 1:1 orthology before approval in VGNC. In a further 76 cases, readthrough annotations between adjacent genes on the human reference genome caused orthology prediction tools to fail to find 1:1 orthologs, since the non-human gene was predicted to have two human orthologs: the "true" ortholog and a readthrough annotation containing some or all of the same coding region (Fig. 4, "Human readthrough annotations"). All of these cases have since been manually reviewed and approved in at least one VGNC species, as when the readthrough annotations are disregarded, the genes are clearly 1:1 orthologs.

Nineteen human genes appear to have orthologs in VGNC species but problems with the gene annotations in Ensembl and NCBI meant that they have not been automatically approved via the VGNC pipeline (Fig. 4, "Annotation issues in VGNC species") and will not be approved until there is at least one suitable gene annotation to link to the VGNC entry. Thirty-four human genes appear to be single copy in all VGNC species but have closely related paralogs and so the orthology prediction resources could not distinguish between orthologs and paralogs across species (Fig. 4, "Closely related human genes"); these will require careful review across species before nomenclature assignment. Fourteen human genes that have been named by HGNC are not annotated on the current reference genome and so orthology prediction resources do not include these genes in their datasets (Fig. 4, "Not in current human annotation set").

Further, less common, reasons for a gene having no VGNC ortholog approved were combined into a final category of "Other" (Fig. 4). This includes genes for which there is no consensus on the locus type in humans between Ensembl, NCBI, and HGNC, i.e., it is unknown whether the gene is protein-coding or not. The "Other" category also includes a small number of genes in complex immune-related families where 1:1 orthologs do not generally exist across these species, such as the killer immunoglobulin-like receptors and major histocompatibility complex genes. Although other species have members of these gene families, there is no 1:1 orthology and so unique gene symbols will be approved in each species [19].

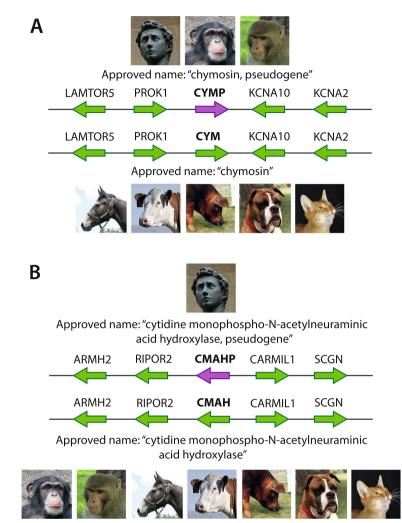
## Naming pseudogenes in VGNC

The VGNC has not yet prioritized the systematic naming of pseudogenes across multiple species; however, there are some specific examples of pseudogenes receiving approved nomenclature: large gene families such as the olfactory receptors, cytochrome P450s, and histones have a significant proportion of pseudogenes, and any pseudogenes within these families with NCBI/Ensembl annotations, that have also been manually curated by our expert collaborators or VGNC curators, have been named. The VGNC database also includes some pseudogenes that were initially approved as protein coding but their gene models have since been updated to pseudogenes.

An area of particular interest for the VGNC has been approving orthologs of genes that are pseudogenized in humans but coding in other species (so-called "unitary" pseudogenes). These are genes that would otherwise not receive approved nomenclature via automated means, because vertebrate gene naming is often based on the human ortholog and orthology prediction algorithms do not typically include pseudogenes in their data sets, and therefore vertebrate orthologs need to be manually identified. There are currently 274 HGNC-approved human pseudogenes that have protein coding orthologs in other species and have been named as such. The majority of these pseudogenes were initially named relative to mouse protein coding orthologs. To date, we have approved nomenclature for multiple orthologs of 104 human unitary pseudogenes (Additional file 4: Table S4) and will continue to prioritize these genes in our manual curation. For example, the chymosin (CYM) gene, which encodes a protease also known as "rennin," is pseudogenized in primates [20]. Our manual curation allowed the coding orthologs to receive approved nomenclature in all non-primate core VGNC species (Fig. 5A). Another example is cytidine monophospho-N-acetylneuraminic acid hydroxylase (CMAH), which in most mammals encodes an enzyme that hydroxylates N-acetylneuraminic acid to N-glycolylneuraminic acid. CMAH is pseudogenized in humans [21], which has been postulated to have evolutionarily contributed to humans' higher endurance ability [22] and predisposition to atherosclerosis [23]. CMAH is also actively studied in the context of xenotransplantation—since it is not active in human, xenotransplant tissue from species with an intact CMAH gene may trigger antibody-mediated rejection when implanted in humans [24]. We have manually curated the nomenclature for the coding CMAH gene in all 7 VGNC core species (Fig. 5B).

## Gene groups in VGNC

The VGNC recently introduced a feature called "Gene Groups" which has been a part of the HGNC database for over 20 years [16]. Human genes are grouped based on shared characteristics such as homology, structure, common functions and/or phenotypes, and protein complex membership. We have introduced a subset of these Gene Groups to VGNC where we have completed considerable VGNC curation of large gene families, i.e., the olfactory receptors, keratins, histones and cytochrome P450s [16]. Our curation of the keratins was largely based on a publication that characterized this gene group in dog and horse [25]. The histones have been named in collaboration with histone experts as reported in our publication of a standardized nomenclature for mammalian histone genes [26]. Cytochrome P450 nomenclature was assigned in collaboration with experts;

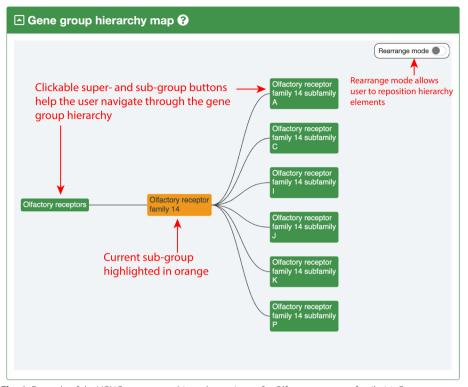


**Fig. 5** Examples of manually curated VGNC orthologs of human pseudogenes. Simplified synteny diagrams (gene models not to scale) illustrate the synteny comparisons that are made by VGNC curators when curating these orthologs across species. Gene models colored green indicate protein-coding genes, purple gene models indicate pseudogenes. **A** chymosin (*CYM*) is pseudogenized in primates, but coding in other VGNC species. **B** cytidine monophospho-N-acetylneuraminic acid hydroxylase (*CMAH*) is pseudogenized in human, and coding in all VGNC species

as well as the 7 core VGNC species, nomenclature has also been assigned to CYP genes in a further 24 species. Gene Group reports allow visualization and navigation of hierarchical groups in complex gene families (Fig. 6).

## VGNC data dissemination

VGNC-approved nomenclature is automatically imported and displayed by the NCBI [13], Ensembl [12], and UniProt [27] databases. This ensures that once a gene has been approved in VGNC it has a consistent gene symbol and name across these resources and is visible to the community even if they are not VGNC website users. An additional benefit of this nomenclature dissemination is that as more accurate nomenclature is included for key vertebrate species in NCBI and Ensembl, the more likely it is that the



**Fig. 6** Example of the VGNC gene group hierarchy navigator for Olfactory receptor family 14. Gene group hierarchies are displayed on gene group pages and show the parent and child groups of the gene group of interest. The current gene group is highlighted in orange. In this example, we can see that Olfactory receptor family 14 has the parent group "Olfactory receptors" and 6 child groups representing its subfamilies. The groups shown in the hierarchy diagram are clickable and so can be used to navigate through a hierarchical gene group. The user can also choose to enable "rearrange mode" and click and drag to reposition the groups in the hierarchy

appropriate nomenclature will be assigned in these databases' automated nomenclature pipelines even for non-VGNC curated species, as these pipelines are based on orthology between species.

## **Discussion and future plans**

The VGNC has approved nomenclature for over 100,000 genes in a variety of vertebrate species, and the approved nomenclature is disseminated widely via major biological databases. The benefits of approved nomenclature extend beyond just the species included in the VGNC, as both NCBI and Ensembl use homology to automatically project nomenclature to other species in their databases. The VGNC project has also led to large scale revision of nomenclature for complex gene families, for example, completely independent naming systems were in place for the olfactory receptor genes in different species [17], which made it impossible to determine orthology and paralogy relationships based on nomenclature. Our ongoing efforts to harmonize olfactory receptor gene nomenclature across species will make homology relationships obvious at a glance.

VGNC manual curation has resulted in improvements to gene nomenclature that would not have been possible using current automated techniques. Several speciesspecific duplications of genes or regions have been identified and assigned novel nomenclature: for example, there has been a tandem duplication in the human lineage leading to duplication of the matrix metallopeptidase 23 (*MMP23*) gene and subsequent pseudogenization of one of the copies. The intact human gene has the symbol *MMP23B* and the pseudogene has the symbol *MMP23AP*. Since orthology prediction algorithms typically only include coding sequences, the single copy orthologs in other species were being automatically assigned identical nomenclature to human *MMP23B* in other resources. VGNC manual curation allowed identification of this issue and thus the non-human orthologs have now been correctly approved as *MMP23*. Similarly, VGNC has now manually approved nomenclature for at least 104 orthologs of human pseudogenes that would not have received approved nomenclature by other means (Additional file 4: Table S4).

Manual curation has also led to corrections in data beyond gene nomenclature. It has been possible to identify issues with automatically predicted gene models in NCBI and Ensembl annotation sets such as merging of neighboring genes or fragmented gene models. Correspondence with RefSeq curators at NCBI has allowed for periodic review and correction of gene models in their database which then allows VGNC nomenclature to be approved and linked to a corrected NCBI Gene ID. For example, as part of the VGNC olfactory receptor (OR) curation project [17], VGNC curators made note of where NCBI RefSeq OR gene annotations did not match the predicted gene models curated by our expert OR advisors; we subsequently provided our curated OR gene data to RefSeq and this was used to generate updated gene models for olfactory receptors in RefSeq for dog, horse, and cattle.

Challenges faced in the VGNC project include the use of different genome assembly versions between NCBI and Ensembl, making it more difficult for curators to compare gene models and synteny in the two different versions since coordinates and annotations differ across assemblies. For example, NCBI and Ensembl have been annotating different versions of the chimpanzee genome since 2018. We currently do not approve gene nomenclature if we cannot link to a suitable gene model in either NCBI or Ensembl, and at present there is no provision within Ensembl to make routine manual corrections to gene models in species outside of human and mouse.

A large majority of the genes approved in VGNC are those in which orthology has been easily determined using the approach described and thus have been able to be automatically approved or quickly manually approved. Manual curation is time consuming and hence our approach so far has been to concentrate our efforts to maximize the number of genes approved. More recently, we have focused on complex gene families, taking a multidisciplinary approach to assign nomenclature across multiple species. This often occurs in collaboration with other nomenclature authorities such as the MGNC, RGNC, CGNC, Xenbase, and ZNC as previously described. These efforts will be coupled with expansion to the Gene Groups feature in VGNC, including the addition of both more Gene Groups and their members.

The VGNC's remit to date has been to assign nomenclature to coding genes, but in future we intend to explore the naming of non-coding genes, including pseudogenes and non-coding RNA genes. This will likely be limited to non-coding genes that are either highly conserved across species or have been characterized in the literature. Nomenclature approval for non-coding RNA genes will begin with microRNA genes. Human

microRNA genes are currently assigned gene symbols as a result of a long standing collaboration between the HGNC and miRBase [28]. MicroRNA identifiers are provided by miRBase and follow the format mir-# (e.g., mir-17) for the stem loop and miR-# (e.g., miR-17) for the mature miRNA, while HGNC approves the format MIR# for the encoding gene (e.g., *MIR17*). Equivalent gene symbols are currently approved for mouse and rat microRNA genes by MGNC and RGNC; the mouse and rat orthologs of human *MIR17* have the gene symbol *Mir17*. In future, we will look into incorporating microRNA orthology predictions to approve symbols for microRNA genes that are orthologous to human microRNA genes for our seven core species. We will also explore approving symbols for long non-coding RNA (lncRNA) genes that have HGNC-curated mouse orthologs and have been approved unique symbols from publications. This would be a small number of lncRNA genes and we would not expect that adequately annotated orthologs would be present in all key species to allow approval of VGNC symbols.

Other future improvements we have planned for the VGNC include the development of tools to improve curation efficiency, for example, based on synteny across multiple species. We also plan to implement additional quality control tools to allow curators to quickly identify data changes that affect approved gene nomenclature, for example, when gene annotation identifiers are changed in NCBI and Ensembl.

## Conclusions

As the number of vertebrate genomes continues to increase with large-scale sequencing projects such as the Vertebrate Genomes Project [29], this provides a unique opportunity to assign gene nomenclature across species that reflects the evolutionary history of genes and gene families, while remaining consistent with existing human gene nomenclature used in clinical settings. It is important that gene nomenclature assignment is carried out in a coordinated manner with the appropriate gene nomenclature authorities to ensure that genes are labeled in a way that facilitates unambiguous communication, and we strongly encourage researchers to work with the gene nomenclature authorities such as VGNC when proposing novel gene nomenclature in vertebrate species.

## **Supplementary Information**

The online version contains supplementary material available at https://doi.org/10.1186/s13059-023-02957-2.

Additional file 1: Table S1. Summary of cytochrome P450 genes approved in VGNC.

```
Additional file 2: Table S2. Comparison of gene symbols for curated human-mouse orthologs.
```

Additional file 3: Table S3. HGNC genes without VGNC approved orthologs as of January 2022.

Additional file 4: Table S4. VGNC approved orthologs of human unitary pseudogenes.

Additional file 5. Review history.

#### Acknowledgements

The VGNC would like to thank past and present members of the HGNC and VGNC group, especially Paul Denny for his input on histone gene naming. We are grateful for the contributions of expert collaborators who provided data for specific gene families: David Nelson, Tsviya Olender, and Doron Lancet. Finally, we thank the HGNC/VGNC Scientific Advisory Board members past and present who have offered their valuable input into the project's implementation.

#### Peer review information

Kevin Pang was the primary editor of this article and managed its editorial process and peer review in collaboration with the rest of the editorial team.

#### **Review history**

The review history is available as Additional file 5.

#### Authors' contributions

EAB conceived the project; BY and KG designed and maintained the database schema and website; TEMJ, BB, EAB, RLS, and ST analyzed the data; TEMJ wrote the first draft; and all authors contributed to the writing of the manuscript. The authors read and approved the final manuscript.

#### Funding

Open Access funding enabled and organized by Projekt DEAL. The HGNC is currently funded by Wellcome grant 208349/Z/17/Z and the National Human Genome Research Institute (NHGRI) grant U24HG003345. The content is solely the responsibility of the authors and does not necessarily represent the official views of the National Institutes of Health.

#### Availability of data and materials

All data generated or analyzed during this study are either publicly available at https://vertebrate.genenames.org or included in this published article and Additional files.

## Declarations

#### Ethics approval and consent to participate Not applicable.

**Consent for publication** Not applicable.

#### Competing interests

The authors declare that they have no competing interests.

Received: 10 August 2022 Accepted: 28 April 2023 Published online: 12 May 2023

#### References

- 1. Bruford EA, Braschi B, Denny P, Jones TEM, Seal RL, Tweedie S. Guidelines for human gene nomenclature. Nat Genet. 2020;52(8):754–8.
- Bult CJ, Blake JA, Smith CL, Kadin JA, Richardson JE, Mouse Genome Database Group. Mouse Genome Database (MGD) 2019. Nucleic Acids Res. 2019;47(D1):D801–6.
- Smith JR, Hayman GT, Wang SJ, Laulederkind SJF, Hoffman MJ, Kaldunski ML, et al. The Year of the Rat: The Rat Genome Database at 20: a multi-species knowledgebase and analysis platform. Nucleic Acids Res. 2020;48(D1):D731–42.
- Burt DW, Carrë W, Fell M, Law AS, Antin PB, Maglott DR, et al. The Chicken Gene Nomenclature Committee report. BMC Genomics. 2009;10(Suppl 2):S5.
- Fortriede JD, Pells TJ, Chu S, Chaturvedi P, Wang D, Fisher ME, et al. Xenbase: deep integration of GEO & SRA RNA-seq and ChIP-seq data in a model organism database. Nucleic Acids Res. 2020;48(D1):D776–82.
- Bradford YM, Van Slyke CE, Ruzicka L, Singer A, Eagle A, Fashena D, et al. Zebrafish information network, the knowledgebase for Danio rerio research. Genetics. 2022;220(4):iyac016.
- Wright MW, Eyre TA, Lush MJ, Povey S, Bruford EA. HCOP: the HGNC comparison of orthology predictions search tool. Mamm Genome. 2005;16(11):827–8.
- Yates B, Gray KA, Jones TEM, Bruford EA. Updates to HCOP: the HGNC comparison of orthology predictions tool. Brief Bioinform. 2021;22(6):bbab155.
- 9. Bruford EA. Highlights of the "gene nomenclature across species" meeting. Hum Genomics. 2010;4(3):213-7.
- Yates B, Braschi B, Gray KA, Seal RL, Tweedie S, Bruford EA. Genenames.org: the HGNC and VGNC resources in 2017. Nucleic Acids Res. 2016;45(D1):D619–25.
- 11. Vertebrate Gene Nomenclature Committee Database. https://vertebrate.genenames.org. Accessed 28 February 2023.
- 12. Cunningham F, Allen JE, Allen J, Alvarez-Jarreta J, Amode MR, Armean IM, et al. Ensembl 2022. Nucleic Acids Res. 2022;50(D1):D988–95.
- Sayers EW, Bolton EE, Brister JR, Canese K, Chan J, Comeau DC, et al. Database resources of the national center for biotechnology information. Nucleic Acids Res. 2022;50(D1):D20–6.
- Mi H, Ebert D, Muruganujan A, Mills C, Albou LP, Mushayamaha T, et al. PANTHER version 16: a revised family classification, tree-based classification tool, enhancer regions and extensive API. Nucleic Acids Res. 2021;49(D1):D394-403.
- Altenhoff AM, Train CM, Gilbert KJ, Mediratta I, Mendes de Farias T, Moi D, et al. OMA orthology in 2021: website overhaul, conserved isoforms, ancestral gene order and more. Nucleic Acids Res. 2021;49(D1):D373–9.
- 16. Tweedie S, Braschi B, Gray K, Jones TEM, Seal RL, Yates B, et al. Genenames.org: the HGNC and VGNC resources in 2021. Nucleic Acids Res. 2021;49(D1):D939–46.
- 17. Olender T, Jones TEM, Bruford E, Lancet D. A unified nomenclature for vertebrate olfactory receptors. BMC Evol Biol. 2020;20(1):42.
- McCarthy FM, Jones TEM, Kwitek AE, Smith CL, Vize PD, Westerfield M, et al. The case for standardizing gene nomenclature in vertebrates. Nature. 2023;614(7948):E31–2.
- Maccari G, Robinson J, Hammond JA, Marsh SGE. The IPD Project: a centralised resource for the study of polymorphism in genes of the immune system. Immunogenetics. 2020;72(1–2):49–55.
- Lopes-Marques M, Ruivo R, Fonseca E, Teixeira A, Castro LFC. Unusual loss of chymosin in mammalian lineages parallels neo-natal immune transfer strategies. Mol Phylogenet Evol. 2017;116:78–86.

- Chou HH, Hayakawa T, Diaz S, Krings M, Indriati E, Leakey M, et al. Inactivation of CMP-N-acetylneuraminic acid hydroxylase occurred prior to brain expansion during human evolution. Proc Natl Acad Sci U S A. 2002;99(18):11736–41.
- 22. Okerblom J, Fletes W, Patel HH, Schenk S, Varki A, Breen EC. Human-like Cmah inactivation in mice increases running endurance and decreases muscle fatigability: implications for human evolution. Proc Biol Sci. 2018;285(1886):20181656.
- Kawanishi K, Dhar C, Do R, Varki N, Gordts PLSM, Varki A. Human species-specific loss of CMP–acetylneuraminic acid hydroxylase enhances atherosclerosis via intrinsic and extrinsic mechanisms. Proc Natl Acad Sci U S A. 2019;116(32):16036–45.
- 24. Ding F, Lin Y, Liu G, Liu Y, Gao F, Liu Q, et al. Immune disguise: the mechanisms of Neu5Gc inducing autoimmune and transplant rejection. Genes Immun. 2022;23(6):175–82.
- Balmer P, Bauer A, Pujar S, McGarvey KM, Welle M, Galichet A, et al. A curated catalog of canine and equine keratin genes. PLoS ONE. 2017;12(8): e0180359.
- 26. Seal RL, Denny P, Bruford EA, Gribkova AK, Landsman D, Marzluff WF, et al. A standardized nomenclature for mammalian histone genes. Epigenetics Chromatin. 2022;15(1):34.
- 27. UniProt Consortium. UniProt: the universal protein knowledgebase in 2021. Nucleic Acids Res. 2021;49(D1):D480-9.
- 28. Kozomara A, Birgaoanu M, Griffiths-Jones S. miRBase: from microRNA sequences to function. Nucleic Acids Res. 2019;47(D1):D155–62.
- 29. Rhie A, McCarthy SA, Fedrigo O, Damas J, Formenti G, Koren S, et al. Towards complete and error-free genome assemblies of all vertebrate species. Nature. 2021;592(7856):737–46.

## **Publisher's Note**

Springer Nature remains neutral with regard to jurisdictional claims in published maps and institutional affiliations.

#### Ready to submit your research? Choose BMC and benefit from:

- fast, convenient online submission
- thorough peer review by experienced researchers in your field
- rapid publication on acceptance
- support for research data, including large and complex data types
- gold Open Access which fosters wider collaboration and increased citations
- maximum visibility for your research: over 100M website views per year

#### At BMC, research is always in progress.

Learn more biomedcentral.com/submissions

